

Daily Derivatives & Market Report

CONTENTS

Page No.	Particulars
2	Market Summary
3	Nifty Futures – Derivatives Snap
4	Bank Nifty Futures – Derivatives Snap
5	Activity in Nifty Options
6	What do Nifty Technical suggest
7	Derivative Analysis
8	Disclaimer

Index Trend Analysis

Pivot(Daily)	Close	S2	S1	Pivot	R1	R2	Daily	Weekly	Monthly
Nifty	12170	12120	12145	12187	12213	12255	Neutral	Buy	Buy
Sensex	41324	41145	41235	41384	41473	41622	Neutral	Buy	Buy
Nifty Futures	12200	12146	12173	12208	12236	12271	Neutral	Buy	Buy
Bank Nifty	30948	30680	30814	30992	31126	31305	Sell	Neutral	Buy
CNX IT	16175	16089	16132	16177	16220	16265	Neutral	Buy	Neutral
CNX Midcap	17952	17821	17886	17956	18022	18091	Buy	Buy	Neutral
CNX Small Cap	6248	6195	6222	6247	6274	6299	Buy	Buy	Neutral



Market Summary

Domestic Indices	Close	Points	% Chg
SENSEX	41323.81	-205.10	-0.49
NIFTY	12287.25	-54.70	-0.45
MIDCAP	15586.67	-32.19	-0.21
SMLCAP	14651.76	0.59	0.00
BSEFMC	11830.26	-103.12	-0.86
AUTO	18507.63	-232.30	-1.24
POWER	1980.73	-29.46	-1.47
REALTY	2460.25	-35.99	-1.44
BSE IT	15925.11	-52.28	-0.33
BANKEX	35301.66	-139.05	-0.39
OILGAS	14553.58	-3.58	-0.02
METAL	10381.53	-138.57	-1.32

		Pre.	%
Currency Futures	Close	Pts	Chg
29-Jan-19 USD-INR	71.26	0.08	0.11
29-Jan-19 EUR-INR	79.19	0.21	0.27
29-Jan-19 GBP-INR	93.05	0.53	0.58
29-Jan -19 JPY-INR	64.76	0.13	0.20

Advance/ Decline	Adv	Dec	Un Ch.
NSE	781	1049	110
BSE	1078	1434	162

FII/DII Capital Mkt*	Buy	Sell	Net
FII	6096	6146	(50)
DII	3255	3563	(308)

^{*}NOTE: - FII AND DII data figure is provisional

Market Commentary

Bears held their grip over Dalal Street on Tuesday, with Sensex & Nifty Iosing over 200 & 50 points, respectively. Markets made a sluggish start of the day, as the International Monetary Fund slashed India's growth estimate to 4.8% for 2019. Though, it expects growth to be 5.8% in 2020 & rise to 6.5% in 2021. The street remained worried with a survey report stating that a record level of pessimism has creeped into the CEOs across the world regarding the worldwide economic growth. For the first time, more than half of the CEOs surveyed by global consultancy PwC said they believe the rate of global GDP growth will decline.

Weakness persisted in the markets during the whole day, on the back of weak global markets. Traders remained pessimistic, even after the retirement fund body, Employees' Provident Fund Organisation (EPFO) in its latest 'Provisional Estimate of Net Payroll' data report showed that India created 1162863 new jobs in the month of November 2019 as against revised figure of 647764 in October 2019. The street overlooked a UN report showing that India was among the top 10 recipients of Foreign Direct Investment in 2019, attracting \$49 billion in inflows, a 16% increase from the previous year, driving the FDI growth in South Asia.

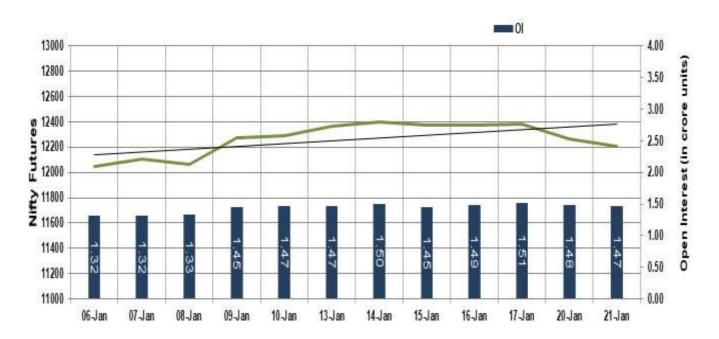
Market Turnover & FII Derivative Data

Market TO	Current	Previous	Net%
BSE CASH	1937	1691	15
NSE CASH	34585	36309	(5)
NSE FO	1282524	1281508	0

FII Derivatives	Buy	Sell	Net
Ind. Futures	3286.79	3838.67	(552)
Ind. Options	176210	174436	(1592)
Stk. Futures	21653	21305	(1018)
Stk. Options	6027.04	6039.02	(12)



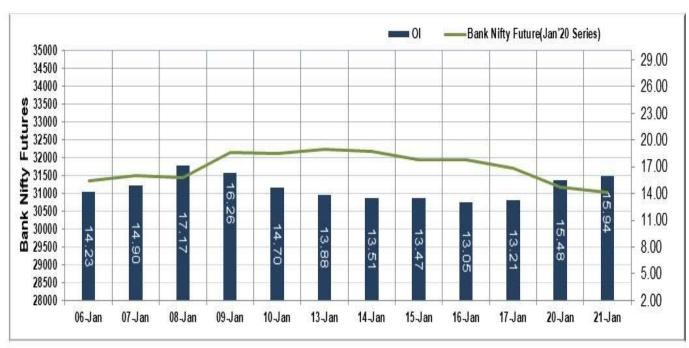
Nifty Futures







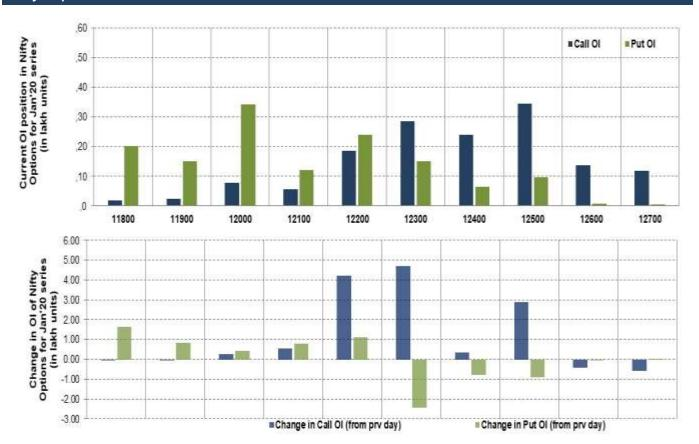
Bank Nifty Futures







Nifty Options



Note – Change in OI of Nifty Options refers to change from previous trading day Source-NSE, SIHL Derivatives Research (Institutional Equities)

- → Among Nifty calls 12,500 SP from the Jan month expiry was the most active call with an addition of 0.30million in open interest.
- → Among Nifty puts, 12,000 SP from the Jan month expiry was the most active put with an addition of 0.04 million open interests.
- → The maximum OI outstanding for Calls was at 12,500 SP (3.50mn) and that for Puts was at 12,000 SP (3.45mn)



Nifty Technical & Indices Levels



Nifty Cash prices have settled at 12224.55 down by 1.03 percent from the previous close. On the upper side it has resistance of 12300 and 12350 levels, while lower side it has support of 12170 and 12120 levels. Intraday traders should be cautious and take position accordingly.



Disclaimer:

The Information provided by SMS or in newsletter or in any document has been prepared by Shah Investor's Home Ltd (SIHL). The Information provided by SMS or in newsletter does not constitute an offer or solicitation for the purchase or sale of any financial instrument or as an official confirmation of any transaction. The information contained herein is from publicly available data or other sources believed to be reliable, but we do not represent that it is accurate or complete and it should not be relied on as such. SIHL or any of its affiliates/ group companies shall not be in any way responsible for any loss or damage that may arise to any person from any inadvertent error in the information contained in this report or SMS. This Information provided by SMS, reports or in newsletter is provided for assistance only and is not intended to be and must not alone be taken as the basis for an investment decision. The user assumes the entire risk of any use made of this information. Each recipient of this Information provided by SMS, report or in newsletter should make such investigation as it deems necessary to arrive at an independent evaluation of an investment in the securities of companies referred to in this information provided by SMS, report or in newsletter (including the merits and risks involved), and should consult his own advisors to determine the merits and risks of such investment. The investment discussed or views expressed may not be suitable for all investors. This information is strictly confidential and is being furnished to you solely for your information.

The information should not be reproduced or redistributed or passed on directly or indirectly in any form to any other person or published, copied, in whole or in part, for any purpose. The information provided by report or SMS is not directed or intended for distribution to, or use by, any person or entity who is a citizen or resident of or located in any locality, state, country or other jurisdiction, where such distribution, publication, availability or use would be contrary to law, regulation or which would subject SIHL and affiliates/ group companies to any registration or licensing requirements within such jurisdiction. The distribution of this Information provided by SMS or in newsletter in certain jurisdictions may be restricted by law, and persons in whose possession this Information provided by SMS or in newsletter comes, should inform themselves about and observe, any such restrictions. The information given or Information provided by SMS, report or in newsletter is as of the date of the issue date of report or the date on which SMS provided and there can be no assurance that future results or events will be consistent with this information. This information is subject to change without any prior notice. SIHL reserves the right to make modifications and alterations to this statement as may be required from time to time. However, SIHL is under no obligation to update or keep the information current.

Nevertheless, SIHL is committed to providing independent and transparent recommendation to its client and would be happy to provide any information in response to specific client queries. Neither SIHL nor any of its affiliates, group companies, directors, employees, agents or representatives shall be liable for any damages whether direct, indirect, special or consequential including lost revenue or lost profits that may arise from or in connection with the use of the information. Past performance is not necessarily a guide to future performance. The disclosures of interest statements incorporated in the Information provided by SMS, report or in newsletter are provided solely to enhance the transparency and should not be treated as endorsement of the views expressed in the report. The analyst for this report certifies that all of the views expressed in this report accurately reflect his or her personal views about the subject company or companies and its or their securities, and no part of his or her compensation was, is or will be, directly or indirectly related to specific recommendations or views expressed in this report.

About Us:

Shah Investor's Home Ltd (SIHL) is an ISO 9001:2008 Certified financial Services Company established in 1994 at Ahmadabad, Gujarat. Customer satisfaction is guaranteed through our diversified product portfolio, professional management and customer first attitude. SIHL was the first broking house in Gujarat with membership in National Securities Depository Ltd (NSDL) and was the first broking name providing services in NSE F&O in Ahmedabad. Today, SIHL ranks among the top most players in Gujarat in retail stock broking area with 45 branches, 350 franchisee across India and providing service to more than 1,25,000 clients.